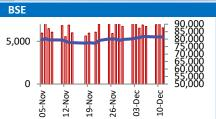
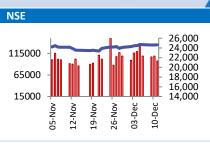


### 12th December, 2024



815	68
817	42
813	83
815	26
	16
Lacs) 107	00
(Rs.inCr) 65	76
815 Lacs) 107	26 16 00



	Open	24621
	High	24692
	Low	24584
Clos	Close	24642
	Change	32
İ	Volume(Lacs)	31827
	Turnover(Rs.in Cr)	97653

49 44248 43 44222	(/	-0.2%
43 44222	(70)	
	(79)	-0.2%
35 19687	348	1.8%
2 8280	21	0.3%
39372	510	1.3%
98 20155	43	0.2%
37 24750	(14)	-0.1%
0 3793	7	0.2%
5 2443	12	0.5%
78 22904	174	0.8%
8 3432	6	0.2%
	8280 83 39372 98 20155 37 24750 10 3793 15 2443 78 22904	8280 21 83 39372 510 98 20155 43 37 24750 (14) 90 3793 7 95 2443 12 978 22904 174

Commodity Prices	Current	Previous	Pt. Chg	Var(%)
Copper (\$/MT)	9192	9217	(25)	-0.3%
Alumin (\$/MT)	2601	2609	(8)	-0.3%
Zinc (\$/MT)	3126	3135	(10)	-0.3%
Brent Crude (\$/bbl)	74	74	(0)	0.0%
Gold (\$/Ounce)	2706	2718	(12)	-0.4%
Silver (\$/Ounce)	32	32	0	0.1%
Light Crude (\$/bbl)	70	70	(0)	-0.1%
N G (\$/mmbtu)	3	3	(0)	-0.7%
Sugar (\$/MT)	541	539	2	0.4%
Rubber (Rs./kg)	192	191	1	0.5%
Baltic Dry Index	1106	1156	(50)	-4.3%

			10()
Currency Exchange Rate	Current	Previous	Var(%)
Rs./\$ rate	84.84	84.85	-0.01%
Rs./ Euro	89.09	89.37	-0.31%
Rs./Chinese Yuan	11.68	11.68	-0.03%
Yen /\$ rate	152.21	152.45	-0.16%
\$ US/Euro	1.05	1.05	0.07%

Dollar Index	Current	Previous	Var(%)
Dollar Index	106.55	106.71	-0.15%

Support/ Resistance Levels for Today								
Nifty Bank Nifty Fut								
Support 1	24570	53370						
Support 2	24500	53000						
Resistance	24700	53770						

Securities in Ban For Trade					
GRANULES	MANAPPURAM				
PVRINOX	RBLBANK				
HINDCOPPER	METROPOLIS				

### **Market Review**

**US:** US stocks edged higher on Wednesday after November CPI inflation data boosted hopes for interest rates cut by the Federal Reserve later this month.

**Asia:** Most indices in Asia rose, tracking Nasdaq Composite hitting its record high after November US inflation data.

India: The NSE Nifty 50 snapped its three-session fall, and the BSE Sensex rose for the second consecutive day on Wednesday as traders await inflation data from the US later in the day and from India a day later. Market is expected to open on a flattish note and likely to witness range bound move during the day.

Global economy: U.S. consumer prices increased in November by the most in seven months, but the Federal Reserve was still expected to deliver a third consecutive interest rate cut next week to support a labor market that has been cooling. Progress in lowering inflation toward the U.S. central bank's 2% target has virtually stalled, with the report from the Labor Department on Wednesday also showing no improvement in the measure of underlying price pressures over the past four months. Despite persistently high inflation, there was some encouraging news. Rents, one of the stickier components of inflation, rose at the slowest pace in nearly 3-1/2 years. The rise in motor vehicle insurance, another troublesome category, moderated. These factors slowed the increase in services inflation.

Australia's jobless rate posted a shock decline to an eightmonth low in November, while employment extended its strong run, evidence of a far more resilient labour market than many had expected. The surprising strength prompted markets to scale back bets for an easing from the Reserve Bank of Australia in February, just days after the central bank unexpectedly turned dovish by opening the door to a rate cut.

**Commodities:** Oil prices were largely muted on Thursday as traders digested a storm of factors, including more U.S. oil sanctions, fresh stimulus measures in China and a dour outlook on oil demand from the OPEC.

Gold prices edged higher for a fifth consecutive session, nearing a two-week high, boosted by expectations of a Fed rate cut next week. U.S. inflation data met forecasts, reinforcing the likelihood of a third rate reduction.

**Currency:** The U.S. dollar traded in a narrow range on Thursday after hitting a two-week high in the previous session, supported by a rise in U.S. Treasury yields even as market players bet the U.S. Federal Reserve will cut interest rates next week.



	FII Derivative Transactions (Rs. Cr)										
Contracts Purchase		Se	II	Net	Open Inte	rest (OI)	OI (Previo	ous day)	Char	nge	
	Contract	Value	Contract	Value	Value	Contract	Value	Contract	Value	Contract	Value
Index Future	37225	2403	38241	2534	(131)	361468	24236	359564	24081	1904	155
Index Option	21548267	1363068	21554827	1363823	(755)	9170341	597688	8088907	528757	1081434	68931
Stock Future	251408	17045	277728	18897	(1852)	4954809	336841	4956023	336031	(1214)	810
Stock Option	948261	66065	1002526	69785	(3720)	1193951	79541	1122778	74617	71173	4924
Total	22785161	1448581	22873322	1455039	(6458)	15680569	1038306	14527272	963486	1153297	74820

FII All Activity-BBG (Rs Cr)	Buy	Sell	Net
4-Dec-24	20801	17937	2864
5-Dec-24	25335	15846	9489
6-Dec-24	13439	14226	(786)
9-Dec-24	16890	16290	600
10-Dec-24	20920	19053	1867
Month to date- Dec	140977	113853	27124
FII (Prov.) (Rs Cr)	Buy	Sell	Net
5-Dec-24	24717	16177	8540
6-Dec-24	12014	13844	(1830)
9-Dec-24	16650	15926	724
10-Dec-24	19937	18651	1286
11-Dec-24	11529	12541	(1012)
Month to date-Dec	140871	127939	12932
DII (Prov.) (Rs. Cr)	Buy	Sell	Net
5-Dec-24	42206	15699	(2304)
J-DEC-24	13396	12099	(2304)
6-Dec-24	11651	9992	1659
			, ,
6-Dec-24	11651	9992	1659
6-Dec-24 9-Dec-24	11651 10430	9992 12078	1659 (1648)
6-Dec-24 9-Dec-24 10-Dec-24	11651 10430 11265	9992 12078 10659	1659 (1648) 606
6-Dec-24 9-Dec-24 10-Dec-24 11-Dec-24	11651 10430 11265 11396	9992 12078 10659 9388	1659 (1648) 606 2008
6-Dec-24 9-Dec-24 10-Dec-24 11-Dec-24 Month to date-Dec	11651 10430 11265 11396 100378	9992 12078 10659 9388 <b>101447</b>	1659 (1648) 606 2008 (1069)
6-Dec-24 9-Dec-24 10-Dec-24 11-Dec-24 Month to date-Dec FII Debt - BBG (Rs. Cr)	11651 10430 11265 11396 100378 Buy	9992 12078 10659 9388 101447 Sell	1659 (1648) 606 2008 (1069) Net
6-Dec-24 9-Dec-24 10-Dec-24 11-Dec-24 Month to date-Dec FII Debt - BBG (Rs. Cr) 4-Dec-24	11651 10430 11265 11396 100378 Buy 4268	9992 12078 10659 9388 101447 Sell 3853	1659 (1648) 606 2008 (1069) Net 415
6-Dec-24 9-Dec-24 10-Dec-24 11-Dec-24 Month to date-Dec FII Debt - BBG (Rs. Cr) 4-Dec-24 5-Dec-24	11651 10430 11265 11396 100378 Buy 4268 4045	9992 12078 10659 9388 101447 Sell 3853 1832	1659 (1648) 606 2008 (1069) Net 415 2213
6-Dec-24 9-Dec-24 10-Dec-24 11-Dec-24 Month to date-Dec FII Debt - BBG (Rs. Cr) 4-Dec-24 5-Dec-24 6-Dec-24	11651 10430 11265 11396 100378 Buy 4268 4045 6437	9992 12078 10659 9388 101447 Sell 3853 1832 2003	1659 (1648) 606 2008 (1069) Net 415 2213 4434

Market Breadth	BSE		N:	SE
	No. %		No.	%
Advance	2084	51%	1491	52%
Decline	1902	46%	1288	45%
Unchanged	110	3%	67	2%

Market Turnover	11-Dec	10-Dec	Var (%)
BSE Cash	6576	7150	-8%
NSE Cash	97653	108765	-10%
NSE Futures	91100	94442	-4%
NSE Options	15267087	12734595	20%
Total (Rs.Cr)	15462415	12944952	19%

Volatility Index	11-Dec	10	-Dec
Volatility Index	13.27	13.78	
Index PF - TTM	11-Dec	/r High	Vr Low

Index PE - TTM	11-Dec	Yr. High	Yr. Low
Sensex	23.3	26.0	21.8
Nifty	22.7	28.8	20.8

#### **Corporate News**

## Acme Solar Holdings wins 250 MW FDRE Project in NHPC Auction

Acme Solar Holdings has successfully secured a 250 MW Firm & Dispatchable Renewable Energy project in the e-reverse auction held by NHPC on 10 Dec 2024, at a tariff of Rs 4.56 per unit. Notably, this project includes a green-shoe option that could potentially expand the total capacity of this project from the initial 250 MW to 500 MW. (BS)

## Sammaan Capital Gets Board Nod To Raise Rs 2,500 Crore Via QIP

Sammaan Capital Ltd's board authorised the fundraising of Rs 2,500 cr via the issue of equity shares through one or more qualified institutions placements. (NDTV)

# PC Jeweller To Issue Shares Worth Rs 1,510 Crore To Lenders To Pay Outstanding Debt

PC Jeweller Ltd. will issue preferential equity shares worth Rs 1,509.97 cr to its lenders to settle part of their outstanding debts. The preferential shares will be allotted to the lenders on a private placement basis. The company will issue 5.17 cr shares to the consortium lenders under the non-promoter and public category at an issue price of Rs 292 per share. (NDTV)

#### Economy

#### Wheat stock limits tightened as prices stay firm

The Indian government has tightened stock limits on wheat for traders and processors to stabilize prices and ensure food security. With ample wheat availability from the recent harvest, the move aims to curb hoarding and speculation until the next harvest in April. (ET)

#### RBI Governor bats for continuity, stability in policy decisions

RBI's new governor, Sanjay Malhotra, emphasized policy continuity, stability, and inclusivity. He acknowledged the need for dynamism amidst global challenges and reiterated the central bank's commitment to financial inclusion and leveraging technology for growth while mitigating risks. Malhotra stressed the importance of public consultation in policymaking. (ET)

#### International

# Bain Capital invests \$157 million in Indonesia's Mayapada Healthcare Group

U.S.-based private investment firm Bain Capital has invested \$157 mm in Indonesian private healthcare company Mayapada Healthcare Group, or Sejahteraraya Anugrahjaya Tbk PT. The investment, made via Bain Capital's special situations strategy, will be used to further expand Mayapada's hospital operations(Inv)



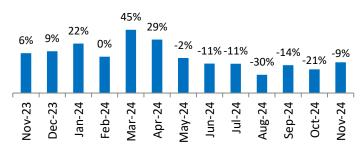
Top 5 Nifty Gainers	11-Dec	10-Dec	Var(%)	
TRENT	7063	6878	2.7%	
BAJFINANCE	7115	6936	2.6%	
BRITANNIA	4890	4787	2.1%	
SHRIRAMFIN	3248	3187	1.9%	
BAJAJFINSV	1687	1663	1.4%	
Top 5 Nifty Losers	11-Dec	10-Dec	Var(%)	
JSWSTEEL	1000	1013	-1.3%	
ADANIPORTS	1234	1249	-1.2%	
ADANIPORTS NTPC	1234 366	1249 369	-1.2% -1.0%	

BSE Index Watch	Last	1 day	1 wk	1 mth	1 yr
SENSEX	81526	0.0%	0.7%	3.6%	17.2%
MIDCAP	48085	0.2%	1.5%	6.2%	35.6%
SMLCAP	57703	0.3%	1.9%	7.6%	39.8%
AUTO	53996	0.4%	1.2%	2.6%	33.7%
BANKEX	60768	-0.3%	0.4%	4.2%	14.1%
Capital Goods	73519	0.2%	1.8%	8.5%	38.7%
FMCG	20882	0.3%	-0.6%	0.0%	7.4%
Health Care	44433	0.3%	0.0%	2.8%	47.7%
IT	45140	0.3%	3.1%	6.5%	32.2%
METAL	32016	0.1%	2.8%	5.9%	27.9%
Oil & Gas	27217	0.2%	0.3%	1.5%	24.9%
Power	7582	-0.3%	-0.2%	1.0%	35.4%
Realty	8515	0.1%	1.2%	12.6%	46.8%

NSE USD Futures	11-Dec	10-Dec	Var (%)
Dec Expiry (Rs./\$)	83.94	83.94	0.0%
Jan Expiry (Rs./\$)	84.25	84.25	0.0%
Total Turnover (Rs. Crore)	6348	5343	19%

Sectors	TTM PE
Auto	30.47
Auto Ancillary	50.91
Banking	14.78
Engineering	49.07
Cement	87.28
Diamonds & Jewellery	58.71
Housing Finance	26.39
Infrastructure & Const	35.8
Metals-Aluminium	39.66
Metal – Steel	16.98
Oil Expl.	15.19
Pharma	9.64
Power – Gen. Supp.	43.53
Information Tech.	29.49
Sugar	25.25
Telecom Serv. Prov.	70.48
Tyres	29.6

# Force Motors Monthly Volume Growth (YoY) (Source: Company data)



10 year G-Sec Yield	Current	Previous	Change	
US	4.28%	4.27%	1 bps	
Japan	1.09%	1.08%	1 bps	
India	6.72%	6.71%	1 bps	
UK	4.32%	4.32%	(1) bps	
Libor 3 Mths	4.85%	4.85%	(0) bps	

Indian Eco Data	Current	Previous	Var(%)
Forex Reserve (US\$ in bn)	658	658	0.0%
Inflation - WPI	2.36%	1.84%	52 bps
Inflation - CPI	6.21%	5.49%	72 bps

India GDP	Q2FY25	Q1FY25	Var(%)
Growth	5.40%	6.70%	(130)bps

Monetary Policy	Current	Previous	Change	
Repo Rate	6.50%	6.50%	0 bps	
Reverse Repo Rate	3.35%	3.35%	0 bps	
CRR	4.00%	4.50%	(50) bps	
O/S Banking System Liquidity (Rs bn)	227	43	183.9	

IIP Growth %	Sep-24	Sep-23	Apr-Feb
IIP	3.1	6.4	4.4
Capital Goods	0.7	13.1	3.6
Mining	1.0	10.0	4.1
Manufacturing	-3.7	15.3	6.6
Electricity	-4.3	12.3	5.1



	ADR Price Movement								
Company	Price	Volume	Previous	Volume	Variance	No. of Share	ADR Price	BSE	Variance
	(US\$)		Day Price		(%)	Per ADR	(Rs.)	Price	(%)
Infosys Tech	23.36	6193552	23.24	6600941	0.52%	1	1981.86	1974.15	0.4%
Wipro	3.62	4703945	3.62	1884384	0.00%	1	307.12	309.00	-0.6%
Dr.Reddy's	14.46	1692339	14.32	1147292	0.98%	1	1226.79	1238.55	-0.9%
ICICI Bank	31.19	2887386	31.06	3348222	0.42%	2	1323.08	1327.50	-0.3%
HDFC Bank	67.43	2113975	67.68	1816633	-0.37%	3	1906.92	1863.10	2.4%

GDR's (US\$)						
	Prices	Prev. Close	Change	Var %		
L&T	46.10	46.30	(0.2)	-0.4%		
RIL	60.00	60.40	(0.4)	-0.7%		
SBI	101.20	102.20	(1.0)	-1.0%		

US Economy Data	Current	Previous
Inflation (%)(YoY)	2.70%	2.60%
Unemployment (%)	4.20%	4.10%

Interest Rate (%)	Current	Previous
Fed Rate	4.75%	5.00%

US GDP	Q2CY24	Q1CY24
Growth (QoQ Annualized)	2.80%	3.00%
China Economy Data	Current	Previous
China Economy Data GDP	Current 4.60%	Previous 4.70%

Economic Calendar	Date
Indian GDP Data	28 Feb
Indian Inflation Data CPI	12 Dec
Indian Inflation Data WPI	16 Dec
Indian Monetary Policy	07 Feb
India's Industrial Production (IIP)	12 Dec
US Inflation Data	To Be Announced
US GDP	19 Dec
US Unemployment Data	10 Jan
US Fed Rate	19 Dec
China GDP	15 Jan
China Inflation Data	To Be Announced

Event Update				
Name	Date	Purpose		
Essen Speciality Films Ltd.	13-12-24	Bonus		
Exxaro Tiles Ltd.	13-12-24	Stock Split from Rs.10/- to Re.1/-		
Grasim Industries Ltd (Rights Issue Partly		Second and Final Call of Rs.906/- (Re.1 FV+Rs.905/-		
Paidup)	13-12-24	Premium)		
PC Jeweller Ltd.	16-12-24	Stock Split from Rs.10/- to Re.1/-		
Sky Gold Ltd.	16-12-24	Bonus issue		
Shish Industries Ltd.	17-12-24	Stock Split from Rs.10/- to Re.1/-		
Styrenix Performance Materials Ltd.	17-12-24	Interim Dividend		
Bambino Agro Industries Ltd.	19-12-24	Rs.1.60 per share(16%)Final Dividend		



Bulk Deal As On 11/12/24

		Bulk Deal As On 11/12/24  BSE			
Security Code	Security Name	Client Name	Deal	Quantity	Price
531525	ACESOFT	PRANAV CHANDRAKANT BHALARA	В	35000	292.2
543439	BRANDBUCKT	CREATEROI FINANCIAL CONSULTANCY PRIVATE LIMITED.	В	272000	10.73
543439	BRANDBUCKT	MULTIPLIER SHARE & STOCK ADVISORS PRIVATE LIMITED	S	134000	10.73
543439	BRANDBUCKT	SANTOSH CHANDRABHAN SHENKAR	S	300000	10.73
530249	BRIDGESE	SHAH SNEHALKUMAR	S	183037	8.76
539770	DARJEELING	GREEN PEAKS ENTERPRISES LLP	В	15877	33.82
539884	DARSHANORNA	MANJULA HIRJI GADA	В	975000	5.75
539884	DARSHANORNA	NIRAJ RAJNIKANT SHAH	В	360000	5.5
539884	DARSHANORNA	RUCHI HIRJI GADA	В	375000	6
533160	DBREALTY	COPTHALL MAURITIUS INVESTMENT LIMITED	S	1622028	179.15
533160	DBREALTY	SALTORO ALPHA LP	В	1622028	179.15
540267	FLORACORP	PALLIKKARA KUTTIYADAN JITHIN	В	49174	7.87
543521	FONE4	ANSARI NAMRA FIRDAUS AAMIR ANJUM	S	160000	13.56
543521	FONE4	VARUN GUPTA	В	180000	13.17
540614	GGENG	ORCHARD ROAD PROPERTIES PRIVATE LIMITED	S	8330559	1.79
540938	GUJHYSPIN	AXITA INDUSTRIES PRIVATE LIMITED	S	130000	17.85
540938	GUJHYSPIN	BHAVIKA DHIRAJLAL CHAVDA	В	160000	18.66
526967	HEERAISP	DIPALIBEN ATULKUMAR THAKKAR	S	43230	8.62
519574	HINDUST	RAJENDRA NANIWADEKAR	S	40000	52.88
539449	IGCIL	ADITYA AGGARWAL	S	220000	13.52
539449	IGCIL	BHAVANA AGARWAL	S	308000	13.89
539449	IGCIL	EEGA SRINIVAS	В	194900	13.09
539449	IGCIL	ISHAAN TRADEFIN LLP	S	300000	13.93
539449	IGCIL		S	199000	13.00
539449	IGCIL	KAMALADEVI AGARWAL		817146	13.94
539449	IGCIL	MULTIPLIER SHARE & STOCK ADVISORS PRIVATE LIMITED	S	600782	13.93
539449	IGCIL	SHERWOOD SECURITIES PVT LTD	S B	100000	13.93
		SHERWOOD SECURITIES PVT LTD			
539449	INDRAIND	SHREE VAINKATESHWAR FINSTOCK PRIVATE LIMITED	S	200000	13.96
539175	INDRAIND	DIVYA KANDA	В	50000	8.79
539175	INDRAIND	MAYA CHAURASIYA	S	60000	8.79
543286	JETMALL	AKSHA BAGMAR	В	78000	10.37
543286	JETMALL	SWATI SANJAY JAIN	S	60000	10.1
511092	JMDVL	SAROJBEN INDRAVADAN MODI	S	671657 260779	16.86
511092	JMDVL	VIRALKUMAR PIYUSHKUMAR PATEL	В		16.93
523712	JMGCORP	MULTIPLIER SHARE & STOCK ADVISORS PRIVATE LIMITED	S	280400	6.33
523712	JMGCORP	MULTIPLIER SHARE & STOCK ADVISORS PRIVATE LIMITED	В	199400	5.89
523712	JMGCORP	PINE CAPITAL	S	351800	5.89
536073	JULIEN	ATLAS EVENTS PRIVATE LIMITED	S	6000	26.8
536073	JULIEN	ATLAS EVENTS PRIVATE LIMITED	В	104000	26.85
536073	JULIEN	SAFFRON VINIMAY PRIVATE LIMITED	S	394000	26.84
540519	MEERA	KAMLESHKUMAR RAMANLAL NAIK	S	59997	83.93
540519	MEERA	MULTIPLIER SHARE & STOCK ADVISORS PRIVATE LIMITED	В	127782	83.93
512415	MERCTRD	CRAFT EMERGING MARKET FUND PCC- CITADEL CAPITAL FUND	S	68804	95.16
512415	MERCTRD	NEXPACT LIMITED	S	47339	95.16
514450	MHLXMIRU	BIPINBHAI DEVABHAI RAVAL	S	10157	257.15
514450	MHLXMIRU	BIPINBHAI DEVABHAI RAVAL	В	109039	257.13
514450	MHLXMIRU	NISHANT PITTI	S	366141	257.15
514450	MHLXMIRU	NISHANT PITTI	В	52721	237.25



539594	MISHTANN	DEVI TRADERS LLP	S	5500000	8.06
539594	MISHTANN	DEVI TRADERS LLP	В	5500000	8.11
539594	MISHTANN	MULTIPLIER SHARE & STOCK ADVISORS PRIVATE LIMITED	S	24483752	8.87
539594	MISHTANN	MULTIPLIER SHARE & STOCK ADVISORS PRIVATE LIMITED	В	24483752	8.06
539594	MISHTANN	SOHAM FINCARE INDIA LLP	S	7215947	9.21
539594	MISHTANN	SOHAM FINCARE INDIA LLP	В	7235747	9.19
517431	NARMP	F3 ADVISORS PRIVATE LIMITED	В	25000	98.63
543207	NATURAL	HEMA JAYPRAKASH BHAVSAR	S	189173	17.13
540243	NEWLIGHT	MULTIPLIER SHARE & STOCK ADVISORS PRIVATE LIMITED	В	1411148	11.6
544296	NISUS	MANSI SHARE & STOCK ADVISORS PRIVATE LIMITED	В	300000	226.5
511644	OMEGAIN	BHAVESHKUMAR BHOGILAL PRAJAPATI	В	3804	254.6
511644	OMEGAIN	JAYESH JIVRAJBHAI PRAJAPATI	В	4311	255.52
511644	OMEGAIN	KAILASHBEN ASHOKKUMAR PATEL	S	6597	254.67
511644	OMEGAIN	PURV DIPAKKUMAR PATEL	S	4541	255.41
531512	ORIENTTR	KAUSHIK SHAH SHARES & SEC. LTD	S	71540	25.41
531512	ORIENTTR	MULTIPLIER SHARE & STOCK ADVISORS PRIVATE LIMITED	S	295391	27.5
531512	ORIENTTR	MULTIPLIER SHARE & STOCK ADVISORS PRIVATE LIMITED	В	160891	25.41
531512	ORIENTTR	RAJAN CHOPRA	В	64000	25.41
531512	ORIENTTR	SOLAR PLASTICS AND PACKAGINGS PRIVATE LIMITED	В	65000	27.98
531395	PADAMCO	GHANSHYAM GILUKA	В	34450	286.65
513519	PITTIENG	AKSHAY SHARAD PITTI	S	182513	1405.01
530095	PRADHIN	DHRUV GANJI	S	21819	30
540703	PROCLB	BIJAL KISHORCHANDRA MADHANI	S	30000	48.41
540703	PROCLB	MULTIPLIER SHARE & STOCK ADVISORS PRIVATE LIMITED	В	60000	48.41
540703	PROCLB	SANDEEP KAPADIA	В	31062	48.41
541601	RAJNISH	RAJNISHKUMAR SURENDRAPRASAD SINGH	S	37645735	1.93
530617	SAMPRE	ANILKUMAR	В	112895	73.34
530617	SAMPRE	ANKITGERA	S	100000	73.5
511577	SAVFI	ARWA UMESH	S	82695	19.71
511577	SAVFI	MANOJ KUMAR KANDA	В	35000	19.71
511577	SAVFI	SAROJ MANILAL SHAH	В	30000	19.71
511577	SAVFI	SIYAMANI LALLAN CHOWBEY	В	25000	19.71
526081	SCAGRO	ARWA UMESH	S	100000	18.62
526081	SCAGRO	RUCHIRA GOYAL	В	80000	18.83
526081	SCAGRO	SMITHA POLINENI	В	30000	18.37
539217	SRESTHA	SHARE INDIA SECURITIES LIMITED	S	15423466	0.93
539217	SRESTHA	SHARE INDIA SECURITIES LIMITED	В	12423466	0.93
540914	SRUSTEELS	CHAUBARA EATS PRIVATE LIMITED	В	1000000	7.2
540914	SRUSTEELS	PRAJAL BHANDARI	В	350000	7.19
540914	SRUSTEELS	PRAJALBHANDARI	В	300000	7.29
539117	SUJALA	AMIT KIRTILAL SHAH	В	66128	52.93
539117	SUJALA	ANEES ALNASIR GILANI	В	60000	52.93
539117	SUJALA	PATANGI TRADE & HOLDINGS PRIVATE LIMITED	S	469445	52.93
539117	SUJALA	RAMAN TRIKHA	В	30000	52.93
539117	SUJALA	VIMURAS FAMILY PRIVATE TRUST	В	200000	52.93
539117	SUJALA	ZEENAT AL NASIR GILANI	В	60000	52.93
543914	SWATIPRO	FASTNER MACHINERY DEALERS LIMITED	S	100000	95.7



539310	THINKINK	CHANDAN CHAURASIYA	S	29222066	2.13
539310	THINKINK	MAHADEV MANUBHAI MAKAWANA	S	3829540	2.13
539310	THINKINK	MAHADEV MANUBHAI MAKAWANA	В	6615292	2.12
539310	THINKINK	MG KRISHNA ENTERPRISE LLP	В	2500000	2.13
539310	THINKINK	PURE BROKING PRIVATE LIMITED	S	3336000	2.12
539310	THINKINK	PURE BROKING PRIVATE LIMITED	В	1099000	2.13
539310	THINKINK	VIKRAMBHAI GOKALBHAI CHAUDHARI	S	28500000	2.13
539985	TITAANIUM	F3 ADVISORS PRIVATE LIMITED	S	60000	112
521005	TITANIN	KTR CONSTRUCTIONS LLP	S	236045	44.08
521005	TITANIN	SECPL ENGINEERING CONSTRUCTION PRIVATE LIMITED	S	55071	44.38
521005	TITANIN	SECPL ENGINEERING CONSTRUCTION PRIVATE LIMITED	В	356249	44.16
512064	VISVEN	SATYA PRAKASH MITTAL	S	18563	59.92
512064	VISVEN	SATYA PRAKASH MITTAL	В	3	58.41
544002	VIVAA	DINESHSINGH UMASHANKARSINGH KSHATRIYA	S	40000	41.23
544002	VIVAA	KALGI KUNJAN VORA	В	46000	41.2
506122	VOLKAI	BASIL K PEREIRA	В	2200	210.62
506122	VOLKAI	CYRIACTHOMAS	В	6235	191.8
506122	VOLKAI	GUTTIKONDA VARA LAKSHMI	S	11897	195.45



		NSE			
Security Code	Security Name	Client Name	Deal	Quantity	Price
ACCORD	Accord Synergy Limited	SEEMA GANDHI	SELL	18000	28.39
AWFIS	Aw fis Space Solutions Ltd	ADITYA BIRLA SUN LIFE INSURANCE COMPANY LIMITED	BUY	971968	709.9
AWFIS	Aw fis Space Solutions Ltd	ADITYA BIRLA SUN LIFE INSURANCE COMPANY LIMITED	BUY	971968	709.9
AWFIS	Aw fis Space Solutions Ltd	ASHOKA WHITEOAK ICAV - ASHOKA WHITEOAK INDIA OPPORTUNITIES	BUY	915214	709.9
		FUND			
AWFIS	Aw fis Space Solutions Ltd	ASHOKA WHITEOAK ICAV - ASHOKA WHITEOAK INDIA OPPORTUNITIES	BUY	915214	709.9
		FUND			
AWFIS	Aw fis Space Solutions Ltd	AXIS MUTUAL FUND	BUY	591548	709.9
AWFIS	Aw fis Space Solutions Ltd	BISQUE LIMITED	SELL	1590648	709.9
AWFIS	Aw fis Space Solutions Ltd	BISQUE LIMITED	SELL	1590649	709.9
AWFIS	Aw fis Space Solutions Ltd	BISQUE LIMITED	SELL	1590649	709.9
AWFIS	Aw fis Space Solutions Ltd	BISQUE LIMITED	SELL	1590648	709.9
AWFIS	Aw fis Space Solutions Ltd	CANARA ROBECO MUTUAL FUND	BUY	267643	709.9
AWFIS	Aw fis Space Solutions Ltd	CITIGROUP GLOBAL MARKETS MAURITIUS PRIVATE LIMITED	BUY	140873	709.9
AWFIS	Aw fis Space Solutions Ltd	GOLDMAN SACHS FUNDS - GOLDMAN SACHS INDIA EQUITY	BUY	856599	709.9
	'	PORTFOLIO			
AWFIS	Aw fis Space Solutions Ltd	GOLDMAN SACHS FUNDS - GOLDMAN SACHS INDIA EQUITY	BUY	856599	709.9
	'	PORTFOLIO			
AWFIS	Aw fis Space Solutions Ltd	GS INDIA EQUITY	BUY	22141	709.9
AWFIS	Aw fis Space Solutions Ltd	HSHK ASIAN SMALL CAPS	BUY	204405	709.9
AWFIS	Aw fis Space Solutions Ltd	INDIA ACORN FUND LTD	BUY	70700	709.9
AWFIS	Aw fis Space Solutions Ltd	INVESCO MUTUAL FUND	BUY	1084507	709.9
AWFIS	Aw fis Space Solutions Ltd	MEDIOLANUM BEST BRANDS- MEDIOLANUM INDIA OPPORTUNITIES	BUY	63142	709.9
AWFIS	Aw fis Space Solutions Ltd	MORGAN STANLEY ASIA SINGAPORE PTE	BUY	279276	709.9
AWFIS	Aw fis Space Solutions Ltd	NEW YORK STATE TEACHERS RETIREMENT SYSTEM	BUY	51050	709.9
AWFIS	Aw fis Space Solutions Ltd	NIPPON INDIA MUTUAL FUND	BUY	774757	709.9
AWFIS	Aw fis Space Solutions Ltd	NIPPON INDIA MUTUAL FUND	BUY	774757	709.9
AWFIS	Aw fis Space Solutions Ltd	PEAK XV PARTNERS INVESTMENTS V		2675104	709.9
AWFIS	Aw fis Space Solutions Ltd	PEAK XV PARTNERS INVESTMENTS V		2675104	709.9
AWFIS	Aw fis Space Solutions Ltd	PEAK XV PARTNERS INVESTMENTS V		2675104	709.9
AWFIS	Aw fis Space Solutions Ltd	PEAK XV PARTNERS INVESTMENTS V	SELL		709.9
AWFIS	Aw fis Space Solutions Ltd	SOCIETE GENERALE	BUY	140872	709.9
AWFIS	Aw fis Space Solutions Ltd	SOCIETE GENERALE	BUY	279816	709.9
AWFIS	Aw fis Space Solutions Ltd	UNION MUTUAL FUND	BUY	493027	709.9
AWFIS	Aw fis Space Solutions Ltd	UTI INDIA DYNAMIC EQUITY FUND	BUY	140870	709.9
AWFIS	Aw fis Space Solutions Ltd	UTI MUTUAL FUND	BUY	491840	709.9
AWFIS	Aw fis Space Solutions Ltd	UTIMUTUAL FUND	BUY	619718	709.9
AWFIS		WHITEOAK CAPITAL MUTUAL FUND	BUY	563379	709.9
C2C	C2C Advanced Systems Lt		BUY	150000	604
C2C	,	CINCO STOCK VISION LLP	BUY	30000	604
C2C		CINCO STOCK VISION LLP	SELL	194400	604
C2C	C2C Advanced Systems Lt		BUY	114000	604
C2C	•	MULTIPLIER SHARE & STOCK ADVISORS PRIVATE LIMITED	SELL	90000	604
C2C		NEO APEX SHARE BROKING SERVICES LLP		354600	604
C2C		STATSOL RESEARCH LLP		201000	604
C2C		VENKATA NAGARAJU PADALA	BUY	114000	604
COMMITTED			BUY	168000	60.79
DCAL	-	DB INTERNATIONAL STOCK BROKERS LIMITED CRONY VYAPAR PVT LTD	BUY	1115624	299.19
DCAL	DISTILLIAL CALDO AMCIS LTO	CRONY VYAPAR PVT LTD	SELL	1135435	299.9



EMAMIREAL	Emami Infrastructure Ltd	LAROIA MONA	BUY	200000	157.16
HILTON	Hilton Metal Forging Limi	RIKHAV SECURITIES LIMITED	BUY	110000	94.75
NIPPOBATRY	Indo-National Limited	SHAH SHARAD KANAYALAL	BUY	40000	591.3
JALAN	Jalan Transolu. India Ltd	PRIYATOSH GHOSH	BUY	141000	6.72
MHLXMIRU	Mahalax mi Rubtech Limited	COUNTER CYCLICAL INVESTMENTS PRIVATE LIMITED	SELL	224741	251.73
NECLIFE	Nectar Lifesciences Ltd.	ISENGARD DIRECT PE LLC	SELL	21293297	34.18
NECLIFE	Nectar Lifesciences Ltd.	VEDANTA OPPORTUNITIES FUND L. P.	SELL	2060676	34.06
PITTIENG	Pitti Engineering Limited	AKSHAY SHARAD PITTI	SELL	285163	1405.64
RAJPUTANA	Rajputana Biodiesel Ltd	KUMAR VINOD	SELL	104000	282.19
SARVESHWAR	Sarv eshw ar Foods Limited	UNIVERSAL CINE TRADES PVT LTD	BUY	5500000	11.07
UPL-RE	UPL Limited	VANGUARD INT'L VALUE FUND	SELL	1085529	176.96
VAISHALI	Vaishali Pharma Limited	NISHANT PITTI	BUY	287602	19.64
WINNY	Winny Immigra & Edu Ser L	VIKRAMKUMAR KARANRAJ SAKARIA HUF DAKSH CORPORATION	BUY	11000	294.18



#### Disclosure:

Research Reports that are published by Nirmal Bang Securities Private Limited (hereinafter referred to as "NBSPL") are for private circulation only. NBSPL is a registered Research Analyst under SEBI (Research Analyst) Regulations, 2014 having Registration no. INH000001766. NBSPL is also a registered Stock Broker with National Stock Exchange of India Limited, BSE Limited, Metropolitan Stock Exchange of India Limited, Multi Commodity Exchange of India Limited and , National Commodity and Derivative Exchange Limited in Capital Market , Equity and Commodities derivatives segments and Currency Derivatives Segment .

NBSPL has other business divisions with independent research teams separated by Chinese walls, and therefore may, at times, have different or contrary views on stocks and markets.

NBSPL or its associates have not been debarred / suspended by SEBI or any other regulatory authority for accessing / dealing in securities Market since last 20 years. NBSPL, its associates or analyst or his relatives do not hold any financial interest (Except Investment) in the subject company. NBSPL or its associates or Analyst do not have any conflict or material conflict of interest at the time of publication of the research report with the subject company. NBSPL or its associates or Analyst or his relatives may or may not hold beneficial ownership of 1% or more in the subject company at the end of the month immediately preceding the date of publication of this research report.

NBSPL or its associates / analyst has not received any compensation / managed or co-managed public offering of securities of the company covered by Analyst during the past twelve months. NBSPL or its associates have not received any compensation or other benefits from the company covered by Analyst or third party in connection with the research report. Analyst has not served as an officer, director or employee of Subject Company. NBSPL / analyst has not been engaged in market making activity of the subject company.

**Analyst Certification:** The research analysts and authors of these reports, hereby certify that the views expressed in this research report accurately reflects my/our personal views about the subject securities, issuers, products, sectors or industries. It is also certified that no part of the compensation of the analyst(s) was, is, or will be directly or indirectly related to the inclusion of specific recommendations or views in this research. The analyst(s) principally responsible for the preparation of this research report and has taken reasonable care to achieve and maintain independence and objectivity in making any recommendations.



#### Disclaimer:

The Research Report is for the personal information of the authorized recipient and does not construe to be any investment, legal or taxation advice. NBSPL is not soliciting any action based upon it. Nothing in the research report shall be construed as a solicitation to buy or sell any security or product, or to engage in or refrain from engaging in any such transaction. In preparing the research report, we did not take into account the investment objectives, financial situation and particular needs of the reader.

The research report has been prepared for the general use of the clients of NBSPL and must not be copied, either in whole or in part, or distributed or redistributed to any other person in any form. If you are not the intended recipient you must not use or disclose the information in the research report in any way. Though disseminated to all the customers simultaneously, not all customers may receive the research report at the same time. NBSPL will not treat recipients as customers by virtue of their receiving the research report. The research report is not directed or intended for distribution to or use by any person or entity resident in a state, country or any jurisdiction, where such distribution, publication, availability or use would be contrary to law, regulation or which would subject NBSPL & its group companies to registration or licensing requirements within such jurisdictions.

The report is based on the information obtained from sources believed to be reliable, but we do not make any representation or warranty that it is accurate, complete or up-to-date and it should not be relied upon as such. We accept no obligation to correct or update the information or opinions in it. NBSPL or any of its affiliates or employees shall not be in any way responsible for any loss or damage that may arise to any person from any inadvertent error in the information contained in the research report. NBSPL or any of its affiliates or employees do not provide, at any time, any express or implied warranty of any kind, regarding any matter pertaining to this report, including without limitation the implied warranties of merchantability, fitness for a particular purpose, and non-infringement. The recipients of the research report should rely on their own investigations.

This information is subject to change without any prior notice. NBSPL reserves its absolute discretion and right to make or refrain from making modifications and alterations to this statement from time to time. Nevertheless, NBSPL is committed to providing independent and transparent recommendations to its clients, and would be happy to provide information in response to specific client queries.

Before making an investment decision on the basis of research report, the reader needs to consider, with or without the assistance of an adviser, whether the advice is appropriate in light of their particular investment needs, objectives and financial circumstances. There are risks involved in securities trading. The price of securities can and does fluctuate, and an individual security may even become valueless. International investors are reminded of the additional risks inherent in international investments, such as currency fluctuations and international stock market or economic conditions, which may adversely affect the value of the investment. Opinions expressed are subject to change without any notice. Neither the company nor the director or the employees of NBSPL accept any liability whatsoever for any direct, indirect, consequential or other loss arising from any use of the research report and/or further communication in relation to the research report. Here it may be noted that neither NBSPL, nor its directors, employees, agents or representatives shall be liable for any damages whether direct or indirect, incidental, special or consequential including lost revenue or lost profit that may arise from or in connection with the use of the information contained in the research report.

Copyright of this document vests exclusively with NBSPL.

Our reports are also available on our website

Registration granted by SEBI and certification from NISM in no way guarantee performance of NBSPL or provide any assurance of returns to investors.

### Nirmal Bang Research (Division of Nirmal Bang Securities Pvt. Ltd.)

B-2, 301/302, Marathon Innova, Opp.Peninsula Corporate Park Off. Ganpatrao Kadam Marg Lower Parel(W), Mumbai-400013

Board No.: 91 22 6723 8000/8001

Fax.: 022 6723 8010